CSSE 220

Event Based Programming

Interfaces - Review

- Interfaces are contracts
 - Any class that *implements* an interface <u>MUST</u> provide an implementation for all methods defined in the interface.
- Interfaces represent the abstract idea (and what it can do):
 - Measurable objects (return a measure)
 - NumberSequences (get the next number, reset)
- Classes represent the concrete idea:
 - Country, Bank Account
 - AddOne, PowersOfTwo.

Interfaces – Review (continued)

 The specific method to use at runtime is decided by late-binding

Sequence sequence = new PowersOfTwo();

System.out.println(sequence.next());

The *declared type* of operation is **Sequence**

The instantiation type is PowersOfTwo

At runtime, Java will use the method implementation of next() from the **PowersOfTwo** class, thanks to late-binding.

Finish the sentence

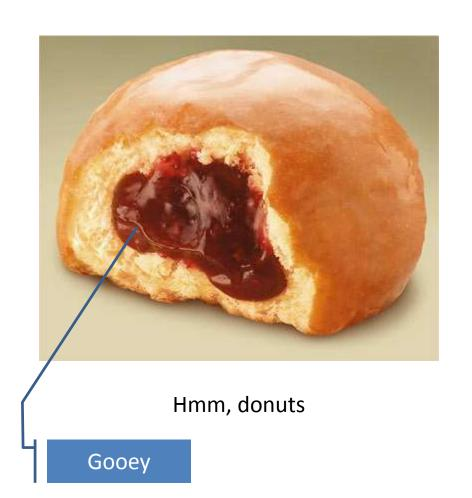
Using interfaces can help reduce ______between classes.

- 1. Coupling
- 2. Cohesion
- 3. Encapsulation
- 4. Polymorphism

We need interfaces for event-based programming in Java.

Graphical User Interfaces in Java

- We say what to draw
- Java windowing library:
 - Draws it
 - Gets user input
 - Calls back to us with events
- We handle events



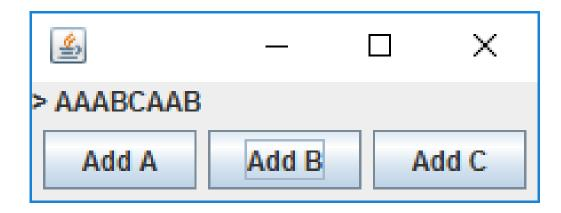
Handling Events

- Many kinds of events:
 - Mouse pressed, mouse released, mouse moved, mouse clicked, button clicked, key pressed, menu item selected, ...
- We create event listener objects
 - that implement the right interface
 - that handle the event as we wish
- We register our listener with an event source
 - Sources: buttons, menu items, graphics area, ...

Live Coding

In Class Activity 1

- In pairs or individually
- Look at the code in the capitalization example
- Then solve the addLettersProblem



Key Layout Ideas

- JFrame's add(Component c) method
 - Adds a new component to be drawn
 - Throws out the old one!
- JFrame also has method add(Component c, Object constraint)
 - Typical constraints:
 - BorderLayout.NORTH, BorderLayout.CENTER
 - Can add one thing to each "direction", plus center
- JPanel is a container (a thing!) that can display multiple components
 - Example: if you need two sets of buttons, you could add two JPanels to the JFrame; each containing one set.
 - And JPanel's add(Component c) puts its items from left to right.

Mouse Listeners

```
public interface MouseListener {
   public void mouseClicked(MouseEvent e);
   public void mouseEntered(MouseEvent e);
   public void mouseExited(MouseEvent e);
   public void mousePressed(MouseEvent e);
   public void mouseReleased(MouseEvent e);
}
```

Repaint (and thin no more)

- To update graphics:
 - We tell Java library that we need to be redrawn:
 - drawComponent.repaint()
 - Library calls paintComponent() when it's ready
- Don't call paintComponent() yourself!
 It's just there for Java's call back.

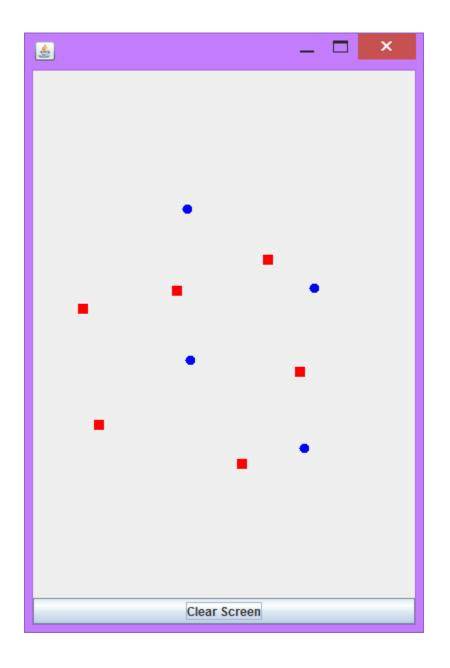
Activity 2

Read the code in the rectangleExample, then inidividually or in pairs solve the clicksProblem.

Draw a blue circle on leftclick Each 20x20, centered on click

Clear screen button does what it says.

If you get that working, make a right click make a red rectangle



Using Inner Classes

- Classes can be defined inside other classes or methods
- Used for "smallish" helper classes
- Example: Ellipse2D.Double



- Often used for ActionListeners...
- Add to Breakfast program?

Anonymous Classes

- Sometimes very small helper classes are only used once
 - This is a job for an anonymous class!

- Anonymous

 no name
- A special case of inner classes

Used for the simplest ActionListeners...

Inner Classes and Scope

 Inner classes can access any variables in surrounding scope

Caveats:

 Can only use instance fields of surrounding scope if we're inside an instance method

• Example:

Prompt user for what porridge tastes like

Work Time

LinearLightsOut